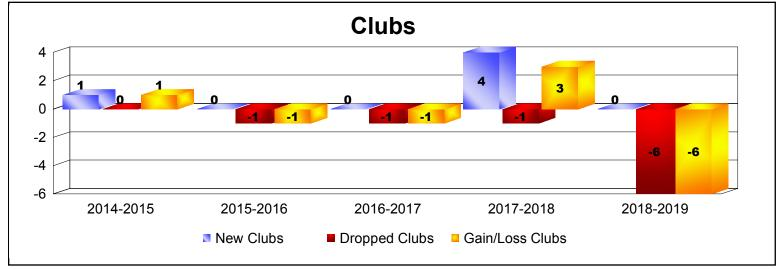
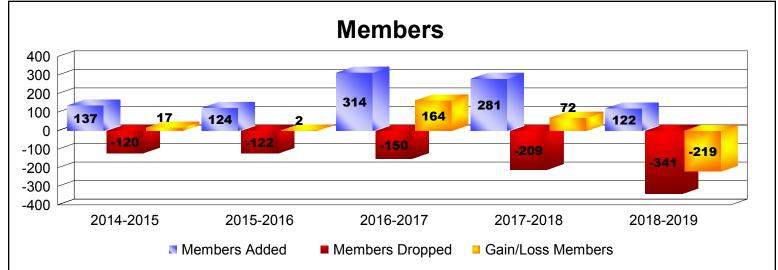
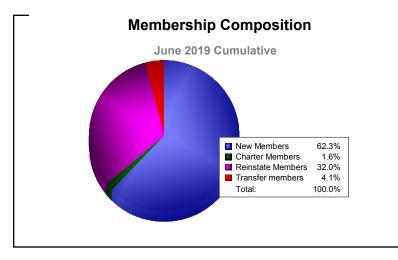
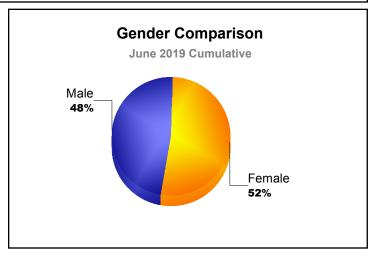
District F 1 As of June 2019 Cumulative

Year	New Clubs	Dropped Clubs	Gain/ Loss Clubs	New Members	Charter Members	Reinstate Members	Transfer Members	Total Member Added	Total Members Dropped	Gain/ Loss Members
2014-2015	1	0	1	65	43	25	4	137	-120	17
2015-2016	0	-1	-1	101	7	8	8	124	-122	2
2016-2017	0	-1	-1	303	1	5	5	314	-150	164
2017-2018	4	-1	3	137	118	23	3	281	-209	72
2018-2019	0	-6	-6	76	2	39	5	122	-341	-219
Average	1	-2	-1	136	34	20	5	196	-188	7









MBR0065 Page 1 of 1 10/3/2019 3:11:44PM